Take Control of Your Profits David H. Tishkoff, CPA, MBA


Restaurant Accounting and Technology Solutions

Special Notes about Avalon Electronic Invoices:

- E-invoices are downloaded from Avalon's online ordering system
- You must have an online account with Avalon to download electronic invoices
- E-invoices will not include credits or adjustments made by the driver or incentive rebates and credits. These charges will have to be added manually after the invoice is imported
- Sales tax is not included in the extended price. Sales tax must be added manually.

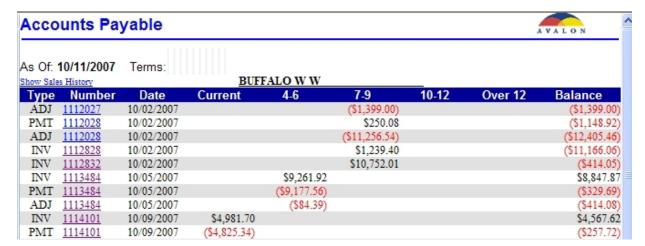
DOWNLOADING THE ELECTRONIC INVOICE

- 1. Log onto http://avalon.foodorderentry.com/
- 2. Enter your user name and password to log into Online Ordering



4. Click the **Accts Payable** link on the menu on the left screen







Give your managers the right tools and support

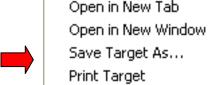
Take Control of Your Profits David H. Tishkoff, CPA, MBA

(614) 799-0856

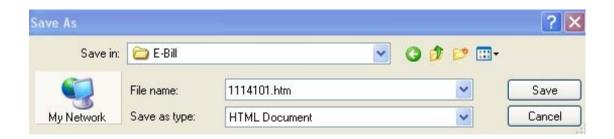
Restaurant Accounting and Technology Solutions

Open

5. Right-click on the invoice number of the invoice you want to download and select "Save Target As...



- 6. In the Save As window browse to the folder C:\Aspect\E-bill and change the file name to match the invoice number
 - a. Save In = C:\Aspect\E-bill
 - b. File Name = Invoice Number (in example 1114101)
 - c. Click Save to save the file



7. Click **Close** to close the Download Complete window



8. To download more invoices repeat steps 5 –7

Contact Bullseye for procedures on how to import electronic invoices into Aspect